

MDF Router Carved

Door Collection



Beauty
Strength
Durability



Premium Router Carved MDF Doors With Over 150 Designs Offered

Woodgrain's Router Carved Door Collection are made of medium density fiberboard (MDF) and include both 1 3/8" and 1 3/4" thick doors available. Router Carved doors offer infinite design options by combining cutting edge technology and old-fashioned craftsmanship. Woodgrain uses its well-honed techniques from decades of wood door manufacturing to build a better door.



Features & Benefits



Made in the USA



40% Lighter



Smooth Paintable Finish



Timeless Styles



Precision Carved



>800 lb Screw Hold Capacity

Door Specifications

Heights: 6'8", 7'0", 7'6", 8'0" | Width: 1'0" - 4'0" Thickness: 1 3/8", 1 3/4" | Bifold Doors Available 20-, 60-, and 90- Minute Fire Doors Available.

Design Collection MDF Door Offers

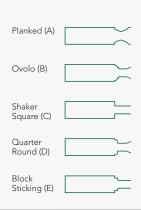
- Exceptionally smooth surface for excellent paint adhesion
- Unlimited design options, including most graphics and text
- Resists shrinkage, expansion or warping
- Environmentally friendly
- SureEdge design for superior screw holding capacity.

Design Collection MDF Doors With Expanded Polystyrene (EPS) Core Offer Several Advantages

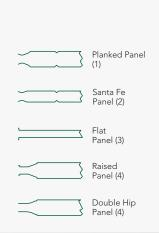
- 40% lighter than the standard 2'6" x 6'8" MDF door
- Easier to handle and hang
- Exerts less stress on the hinges
- Improve sound transmission properties

Profile And Panel Options

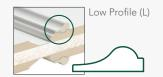
Mix and match any of our five profile options or two raised moulding options.







Raised Moulding Standard MDF Door





SureEdge

SureEdge solid wood edge band is a feature in each MDF door. Installed in each stile, the SureEdge system allows maximum screw holding power and ease of hinge mortising.



SureEdge



SureEdge



Precision Routing Technology provides crisp line